FY21-FY23 Ryan White Client Homelessness



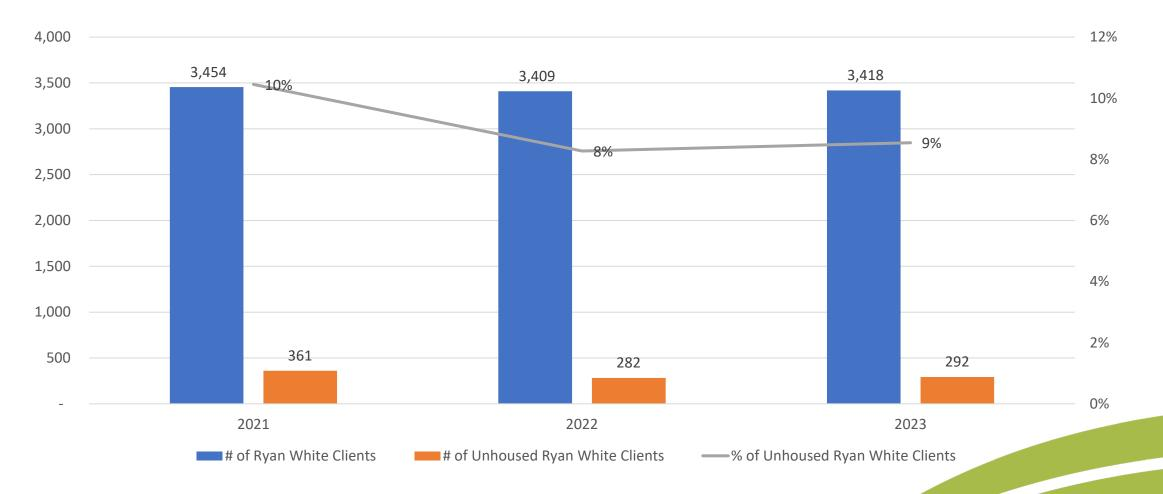




Dustin Walker, PhD (*he/him*) CQM Manager HIV, STD & Hepatitis Branch



FY21-FY23 Ryan White Client Homelessness



NOF SAN

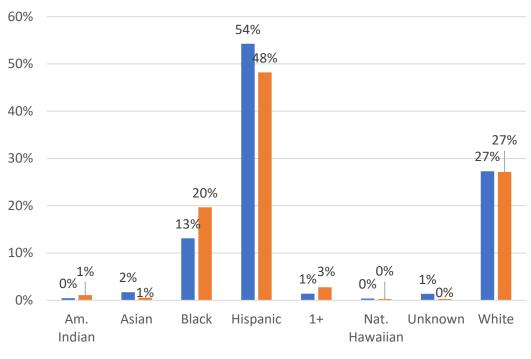
LIVE WELL

FY21 v. FY23 Ryan White Client Homelessness, by race



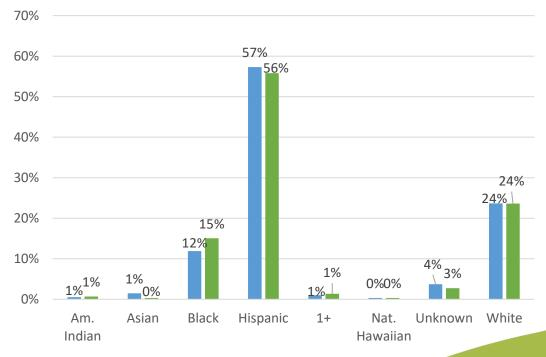


FY 2021



■ % of FY21 Ryan White Population ■ % of FY21 Unhoused Ryan White Clients

FY 2023



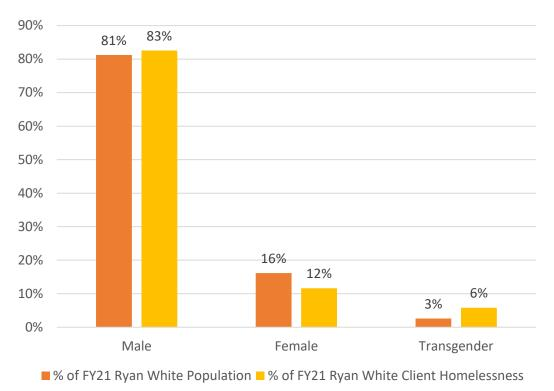
■ % of FY23 Ryan White Population ■ % of FY23 Unhoused Ryan White Clients

FY21 v. FY23 Ryan White Client Homelessness, by gender

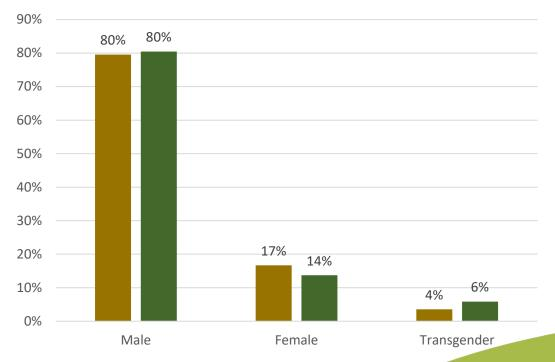




FY 2021



FY 2023



■ % of FY23 Ryan White Population ■ % of FY23 Ryan White Client Homelessness

FY21 v. FY23 Ryan White Client Homelessness, by age

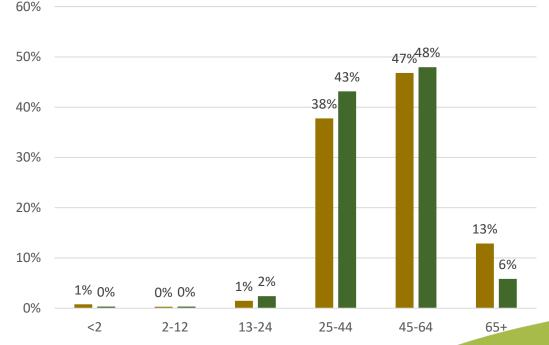




FY 2021



FY 2023



■ % of FY23 Ryan White Population ■ % of FY23 Ryan White Client Homelessness

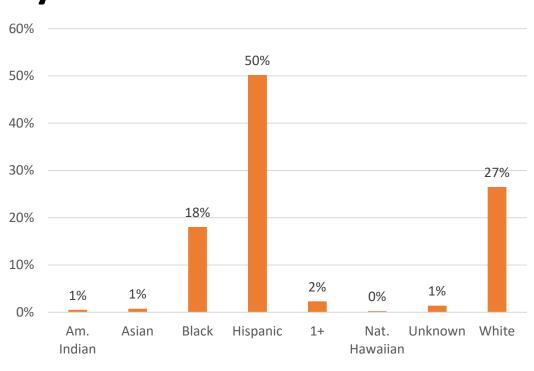
FY21-FY23 Ryan White Clients who Experienced Homelessness (n=781)

- Viral load suppression
 - VLS rate: **86%** (421/487)
 - No test on file: 294
- Years experiencing homelessness
 - Less than 1: 629 (81%)
 - Between 1 and 2: 119 (15%)
 - More than 2: 33 (4%)

- Most Recent living situation in ARIES
 - Stable: 20%
 - Temporary: 14%
 - Unstable: 66%

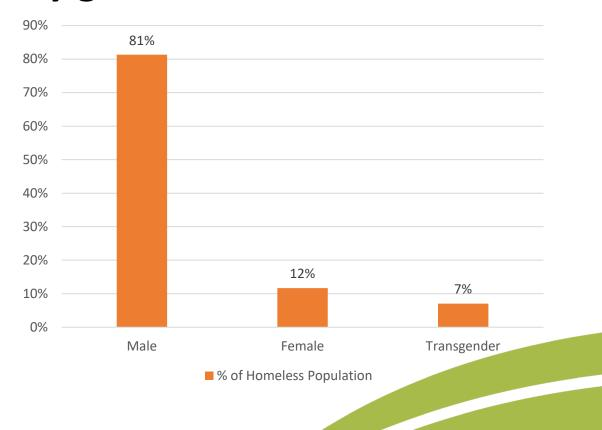






■ % of Ryan White Clients Experiencing Homelessness

By gender



SANDIEGOCOUNTY.GOV/HHSA

By race



By age

