## Post Release Community Supervision Fact Sheet

Public Safety Realignment (AB109) established a population of Post Release Community Supervision (PRCS) clients. PRCS clients are supervised by county probation departments upon their release from state prison. Prior to AB109, PRCS clients were supervised by state parole.

Individuals Under Supervision: 1,438

II.

Registered Sex Offenders:\* 42

City	Housed	Transient / Homeless	City	Housed	Transient / Homeless	Successful Terminations				
Alpine	6	0	Mount Laguna	0	0					
Bonita	2	0	National City	17	0	Full Te	erm-N	o Recidivism	Early	Discharge
Bonsall	0	0	Oceanside	61	13			•		•
Borrego Springs	0	0	Pala	0	0		1	8		4
Boulevard	0	0	Palomar Mountai	<b>1</b> 0	0			-	N	- -
Camp Pendleton	0	0	Pauma Valley	0	0	N	ov 15 ·	– Dec 15	NOV 1	5 – Dec 15
Campo	4	0	Pine Valley	0	0			In Country	Out of	University
Cardiff By The Sea	1	0	Potrero	0	0			In County	Out of County	Unknown
Carlsbad	11	0	Poway	3	3					
Chula Vista	42	3	Ramona	8	1	Housed		1064	17	129
Coronado	0	0	Ranchita	0	0			88%	1%	11%
Del Mar	0	0	Rancho Santa Fe	1	0	Transie	nt/	108	0	50
Descanso	1	0	San Diego	553	45	Homele			-	
Dulzura	0	0	San Luis Rey	0	0			68%	0%	32%
El Cajon	63	8	San Marcos	17	1	Gende	er		Age	
Encinitas	1	1	San Ysidro	7	0			Male (92%)		<b>18-24 (4%)</b>
Escondido	75	13	Santa Ysabel	0	0			Female (8%)		■ 25-34 (34%)
Fallbrook	5	2	Santee	14	0					
Guatay Imperial Beach	0	0	Solana Beach	0	1		,			■ 35-44 (34%)
Jacumba	0	0	Spring Valley Tecate	0	0					45+ (29%)
Jamul	0	0	Valley Center	7	4					
Julian	0	0	Vista	81	8	Ethr	nicity		Assessed Risk	Level
La Jolla	1	0	Warner Springs	1	0			Hispanic (41%)		
La Mesa	7	2	Out of County	17	0			African-		■ High (34%)
Lakeside	13	2	No Known City	129	50			American (24%)		Medium (46%)
Lemon Grove	31	0						<b>White (29%)</b>		
Lincoln Acres	0	0	TOTAL***	1210	158			Asian (3%)		= Low (20%)
					_			🗆 Other (4%)		
Committing Of	fense	DUI		53	Sex Crimes**		54			
Arson	20	Escap	e	1	Theft		109	Committing Offense Type		
Assault	331		ry/Checks	3	Weapons		202			<ul> <li>Person (28%)</li> <li>Property (26%)</li> </ul>
Auto Theft	95	_	nd Run		Other Felonie	25	255			<ul> <li>Property (26%)</li> <li>Drug/Alcohol (18%)</li> </ul>

\*Low/Medium-Risk per Static 99/SARATSO; subset of overall population \*\* Not all sex crimes are committed by registered sex offenders

0

1

Homicide

Robbery

Burglary

Drugs

69

188

\*\*\*Individuals with no known address: 70

21

9

For additional information please go to: http://www.sdcounty.ca.gov/probation/ccp.html

Other Misdemeanors

Other/Unknown

Weapons (14%)

Other (14%)

## **Mandatory Supervision Fact Sheet**

Public Safety Realignment (AB109) established a population of Mandatory Supervision (MS) clients. MS clients receive a "split" sentence, meaning a portion of their time is completed in local custody, with the remaining balance spent in the community under probation supervision.

E

individuals onder Supervision: 550		Individuals Under Supervision:	330
------------------------------------	--	--------------------------------	-----

Registered Sex Offenders:\* 1

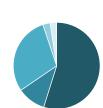
City	Housed	Transient / Homeless	City	Housed	Transient / Homeless
Alpine	0	0	Mount Laguna	0	0
Bonita	4	0	National City	9	0
Bonsall	0	0	Oceanside	15	0
Borrego Springs	0	0	Pala	0	0
Boulevard	0	0	Palomar Mountain	0	0
Camp Pendleton	0	0	Pauma Valley	0	0
Campo	0	0	Pine Valley	0	0
Cardiff By The Sea	0	0	Potrero	0	0
Carlsbad	1	0	Poway	1	0
Chula Vista	34	1	Ramona	0	0
Coronado	0	0	Ranchita	0	0
Del Mar	0	0	Rancho Santa Fe	0	0
Descanso	0	0	San Diego	143	0
Dulzura	0	0	San Luis Rey	0	0
El Cajon	13	0	San Marcos	2	0
Encinitas	0	0	San Ysidro	10	0
Escondido	14	0	Santa Ysabel	0	0
Fallbrook	1	0	Santee	5	0
Guatay	0	0	Solana Beach	0	0
Imperial Beach	4	0	Spring Valley	8	0
Jacumba	0	0	Tecate	0	0
Jamul	1	0	Valley Center	0	0
Julian	0	0	Vista	20	0
La Jolla	1	0	Warner Springs	0	0
La Mesa	2	0	Out of County	23	0
Lakeside	4	0	No Known City	2	2
Lemon Grove	9	0		226	2
Lincoln Acres	0	0	TOTAL***	326	3

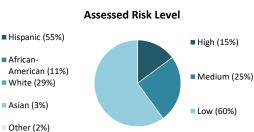
Committing Offense		DUI	4	Sex Crimes**	0
Arson	0	Escape	0	Theft	31
Assault	2	Forgery/Checks	6	Weapons	5
Auto Theft	12	Hit and Run	0	Other Felonies	12
Burglary	10	Homicide	0	Other Misdemeanors	0
Drugs	234	Robbery	0	Other/Unknown	1

Successful Terminations								
Full Term-No Recidivism								
<b>10</b> Nov 15 – Dec 15								
	In County	Out of County	Unknown					
Housed	301	23	2					
	92%	7%	1%					
Transient/	1	0	2					
Homeless	33%	0%	67%					
Gender		Age						
	<ul> <li>Male (77%)</li> <li>Female (23%)</li> </ul>		<ul><li>18-24 (9%)</li><li>25-34 (35%)</li></ul>					
			■ 35-44 (31%)					

Ethnicity

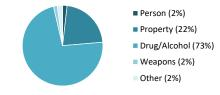
African-





45+ (25%)

**Committing Offense Type** 



\*Low/Medium-Risk per Static 99/SARATSO; subset of overall population \*\* Not all sex crimes are committed by registered sex offenders

\*\*\*Individuals with no known address: 1

For additional information please go to: http://www.sdcounty.ca.gov/probation/ccp.html